



DEUTSCHE QUALITÄT & DESIGN

Hinweis

Dieser Katalog unterliegt dem deutschen Urheberrecht und wurde fuer die Firma Webber hergestellt. Die Vervielfältigung, Bearbeitung, Verbreitung und jede Art der Verwertung außerhalb der Grenzen des Urheberrechtes bedürfen der schriftlichen Zustimmung der Firma Webber Asia Pte Ltd. Der Hersteller behaelt sich das Recht vor Aenderungen zu Gunsten technischer Fortschritte vorzunehmen. Es wurden alle Anstrengungen unternommen dass alle technischen Daten, Abmessungen und Beschreibungen zum Zeitpunkt der Drucklegung der Richtigkeit entsprechen, die Angaben sind jedoch nicht als ein verbindliches Verkaufsangebot anzusehen. Fotografien, Schemata oder Abbildungen, die das Produkt und Ihre Funktionen zeigen, dienen einzig der Illustration und sind vertraglich nicht bindend. Stand 01. Nov 2014

Notice

This catalogue is produced under the full copyrights of Webber, any effort to replicate this catalogue in part or in whole is not permitted, unless with the written authorisation of Webber Asia Marketing Pte Ltd. Webber reserves the right to change specifications without notice in the interest of technological progress. While all efforts have been made to ensure that all specifications, dimensions and descriptions are correct at the time of printing, this catalogue shall not be viewed as offer of sale of any particular product. Pictures of products and features are for illustrations only and shall not form any contractual obligations. Date correct as at 1st Nov 2014



Table of Contents

i.	/ENS 60cm Ovens (Edel Collection) Compact Ovens (Harmonie Collection)	12 22
i. ii.	DBS Induction Hobs (Prazision Collection) Asian Gas Hobs (Stärke Collection) Gas on Glass and Stainless Hobs (Leicht Collection)	28 32 36
i. ii.	CTION HOODS Island Hoods Wall Mount Hoods Telescopic & Slimline Hood	46 48 50
i. ii. iii.	ESTYLE COLLECTION Outdoor Cooking System (Outsign Collection) Wine Cellars (Weinefest Collection) Water Dispenser (Aquastream) Ice Cream Maker (Genie)	52 56 60 64
i. ii. iii. iv. v.	EBBER BY BOMPANI Free Standing Cooker Built-in Electric Ovens Built-in Microwave Oven Built-in Induction Hobs Built-in Gas Hob Retro Refrigerators	68 70 72 74 76 78
RI	RUIUT IN GUIDE & DIMENSIONS	



Webber. Sharing the Passion.

Inspired by the German's values of precision, quality and functionality; Webber appliances are crafted to offer the most enjoyable culinary experiences!

Webber's range of kitchen and lifestyle products are developed in collaboration with professional chefs & culinary specialists who generously share their culinary expertise and passions in developing good quality appliances that are practical to use and beautiful to look at! We believe you will be inspired with our product craftsmanship and reliability.

Join us in the new exciting culinary journey and let us ignite your passions for fine cuisines and cooking!





What is the chef's recommendation?

Hailing from Germany, Chef Christian Bruhns has more than 26 years of culinary experience, gained from his various stints around the globe such as Hilton Beijing, Hilton Shanghai, Hilton Airport Manchester and St Regis in Singapore.

With a strong passion & expertise in the culinary arts, Chef Christian Bruhns strongly believe that perfect meals can be easily prepared with great cooking appliances, strong cooking techniques, fresh ingredients and lots of love and passion for friends and family you are spoiling with culinary delights.

It is no wonder Chef Christian Bruhns is a strong advocate of Webber kitchen appliances which are equipped with features that professional and home chefs alike appreciate!

"As Germans are known for our precision, high quality, advanced technology and functional design; I am glad they are all found on the Webber range of appliances! I hope you enjoy cooking on them as much as I do!"

Christian Bruhns Celebrity Chef & Webber Chef-Ambassador / Product Developer

Doing our part for the environment

The need for energy and resources conservation has never been more important in this century. Webber believes that every appliance we offer should create the least environmental impact; not only from the production stage but begins right from the design stage.

Webber appliances are not only made with the toughest, best quality materials for durability but also equipped with energy savings features.

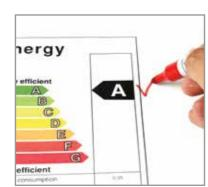
When you invest in a Webber appliance, you have made a wise choice in the responsible use of the earth's resources.





ENVIRONMENTAL PROTECTION

From the design stage up till the delivery of Webber appliances to your doorstep, every effort is made to ensure the least carbon footprint is created.



GREEN APPLIANCES

All our ovens are rated Class A in the European Union (EU) Energy Labelling Scheme for all household products (A being most energy efficient and G being the least).



ENVIRONMENTALLY FRIENDLY

Intelligent features on Webber's range of appliances such as pyrolytic self cleaning on the ovens reduces the use of harsh household chemicals and the release of harmful gases into the environment.



ENERGY SAVERS

Webber appliances such as the induction hobs harness clean and green energy for efficient cooking and cleaning, saving up to 45% energy compared to conventional hobs.



SMART DESIGN

Our appliances are built with intelligent technology such as some of our hoods which automatically reduces the suction power upon detection of lesser fumes. Replaceable carbon filters and ionisers help to clean and refresh the living environment before, during and after cooking!



PRODUCTS THAT LAST

By building durable appliances that withstand everyday's use, Webber aims to create less consumer disposable waste and conserve nature's valuable resources.

10 WEBBER[®] 11

60cm Built In Ovens: The Edel Collection Experience the joy of perfect cooking!

Chefs love using ovens for their many functions; be it roasting, grilling, baking or just keeping food warm. Webber brings to the home kitchen a full collection of ovens of different capacities and functions to tailor to all your culinary requirements!

Packed with features such as Pyrolytic self cleaning, Touch Controls and Digital Timer to keep track of your cooking, you will be suitably impressed with the perfect cooking results.





SENSOR TOUCH CONTROL

Innovative Sensor Touch controls means you have everything at your fingertips for easy accessibility to the oven's full functions. The large display provides easy visibility with the user-friendly timer and functions displays.



PYROLYTIC SELF-CLEANING

The oven automatically burns off any residue grease or stains in the oven cavity, all you need is a damp cloth to remove the carbon residues. A safety feature ensures that the door is automatically locked until the temperature in the oven has cooled down to a safe level.

No more messy clean ups or the need for detergents!



FULL TELESCOPIC RACK

The telescopic rack allows you to check on your cooking effortlessly. You can easily extend the baking tray all the way out of the oven cavity to baste your meats or remove heavy roasts without worry of tipping hot trays!



User friendly & safety features for enjoyable cooking!

Webber ovens come with a host of user friendly and safety features that allow you to enjoy cooking with total peace of mind!













LARGE CAPACITY COOKING

Offering up to 25% more space than conventional 60cm ovens, the spacious interior means you can prepare larger food quantity with better cooking results thanks to better air circulation.







EASY CLEAN ENAMEL CAVITY

All Webber ovens come with Enamel Kleen. This special grey coating is scratch resistant & designed to withstand chemical erosion like lemon juices, etc. Each roasting and grill pan are also treated with the same protective coating to make your oven cavity and cooking accessories looking new and clean!



FULLY REMOVABLE DOOR WITH FULL **INNER GLASS**

All Webber ovens come with easily removable oven door for easy cleaning and accessibility to the oven's interior.

Built for easy cleaning, the full inner glass door has no unsightly joints or screws and can be easily removed for cleaning. The use of an advanced heat reflective glass for the inner door means that the outside door surface remains



4 LAYER GLASS DOOR

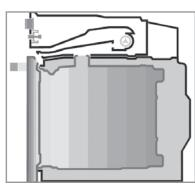
All pyrolytic ovens are equipped with quadruple glazed glass panels to ensure that the outer door temperatures are kept as low as possible even during pyrolytic cleaning.



COOL OPERATIONS

Webber's pyrolytic ovens are equipped with an integrated cooling fan designed to keep the control panel cool and reduce the temperature of both the oven's door and the housing cabinetry.

Please note that all accessories must be removed from the oven cavity during pyro-cleaning.



COOL DOOR DESIGN

Webber ovens are equipped with Cool Door system to guarantee maximum security in your kitchen. Whilst cooking, you can be sure that the oven door temperature is always safe. The glass panels and reflective films ensure heat stays inside the oven cavity, keeping the outside door temperature cool.

WEBBER 15 14 WEBBER

Webber Oven Functions

Webber 60cm ovens comes with up to 10 multi cooking functions. By selecting the ideal cooking function, you can be assured of perfect cooking results!

TEN FUNCTIONS OVEN





Ideal for: Roasting / Baking

Suitable for baking (bread, cakes) and roasting on a single shelf (such as searing red meats). Oven needs to be pre-heated.



CONVECTION + FAN

Simultaneous cooking on 3 levels / Baked seafood, roasting meats

Combines the benefits of fan and conventional cooking; convenient & time saving for cooking different food items at the same time.



BOTTOM ELEMENT ONLY

Ideal for: Pastries/ Pizzas / Slow Cooking

Great for pastries and pizzas where a crispy base is desired. Also for slow cooking dishes such as stews &



ELEMENT ONLY

Ideal for: Meringues, pies, lasagne

The top heat browns gently for a great mouthwatering finish to dishes such as gratin or dishes with cheese toppings.





Cookies, muffin, small food items such as canapes, tartlets

Allows batch cooking on several shelves at the same time.





Gentle thawing of meats, seafood &

Gentle and quick defrosting and thawing of ready made dishes like cream filled items & delicate meats like seafood.





Ideal for: Pizzas, quiches

The inner and outer heating elements works simultaneously to offer rapid & even grilling; effectively browning the top surface of the food item.





Poultry such as whole chicken, duck & turkey

Can be used with most of the oven's functions particularly the grilling functions for even crisp browning and minimise spitting.





Ideal for: Grillings meat & seafood / sausages

Top & Bottom heat combined with fan for even cooking, also suitable for roasted vegetables & grilling different food items together.





Roasting, baking, slow cooking, grilling of all food types in these cooking styles

All models include an additional interior oven light; which enables the user to observe the cooking progress without opening the oven door.

SEVEN FUNCTIONS OF WEBBER GAS OVEN





Lamp Function for clearer view



Gas Cooking with top & bottom heat control



Convection for even heating



Top Element for gratins & lasagne



Bottom Element for pizzas & pastries



Defrost for all food types



Rotisserie for use with all oven's functions

Please refer to individual product's specifications for full details

WEBBER 17 16 WEBBER

All in the family!

Webber 60cm Edel Ovens Collection are designed to match the 45cm Harmonie Collection Compact Ovens. The same sleek linear lines framing black glossy glass lends a modern touch to any kitchen configurations!



Features

60cm Built-In Oven

- 70L Electric Oven
- 10 Multi-function Fan
- Defrost Function
- Sensor Touch Control
- Full LCD Electronic Display • 9 Hour Digital Timer
- Fan Forced Cooking &
- Ventilation System • 5 Shelves Position With Removable Side Racks
- Interior Lamp: 25W

<u>Safety</u>

• Double Glazed Ventilated Cool Door

Cleaning

- Enamelkleen Oven Interior
- Fully Removable Door

Included Accessories

- Full Telescopic Rack
- 1 Rotisserie
- 1 Enamelkleen Baking Tray • 1 Enamelkleen Deep Roasting
- 2 Chrome Baking Racks

Technical Specifications

- Max Power: 3000W
- 220-240V/50-60Hz
- Max Current: 14A
- Actual Dimensions: W595xD575xH595mm

Energy Rating

Class A

SE470103EX





Features

60cm Built-In Oven

- 65L Electric Oven
- 10 Multi-function Fan
- Defrost Function
- Easy-Tronic Control with Pop Up Rotary Knobs
- Digital LÉD Display
- 9 Hour Electronic Clock with Timer
- Fan Forced Cooking & Ventilation System
- 5 Shelves Position with Moulded Side Racks
- Interior lamp: 25W

Safety

- 4 Layers Cool Door
- Automatic Door Lock during Pyrolytic Cycle

Cleaning

- Pyrolytic Self Cleaning Function
- Enamelkleen Oven Interior
- Fully Removable Door

Included Accessories

- Full Telescopic Rack
- 1 Rotisserie
- 1 EnamelKleen Baking Tray
- 2 Chrome Baking Racks

Technical Specifications

- Max Power: 3200W
- 220-240V/50-60Hz
- Max Current: 14A Actual Dimensions:
- W595xD575xH595mm

Energy Rating

Class A

SP465104EX







WEBBER 19 18 **WEBBER**

60CM EDEL COLLECTION 60CM EDEL COLLECTION

Features

60cm Built-In Oven

- 65L Electric Oven
- 10 Multi-function Fan Defrost Function
- Easy-Tronic Control with Pop Up Rotary Knobs
- Digital LED Display
- 9 Hour Electronic Clock with Timer
- Fan Forced Cooking & Ventilation System
- 5 Shelves Position with Moulded Side Racks
- Interior lamp: 25W

Safety

• Double Glazed Ventilated Cool Door

<u>Cleaning</u>

- Enamelkleen Oven Interior
- Fully Removable Door

Included Accessories

- 1 Rotisserie
- 1 EnamelKleen Baking Tray
- 2 Chrome Baking Racks

<u>Technical Specifications</u>

- Max Power: 3000W
- 220-240V/50-60Hz
- Max Current: 14A
- Actual Dimensions: W595xD575xH595mm

Energy Rating

Class A

SE465092EX





60cm Built-In Oven

Features

- 60L Full Gas Oven
- 6 Multi-function Fan
- Defrost Function
- Mechanical Knobs with Timer Fan Forced Cooking &
- Ventilation System • 5 Shelves Position with
- Removable Side Racks • Interior lamp: 25W

Safety

- Automatic Ignition
- Gas Safety Device
- Triple Glazed Door

Cleaning

Easy Clean Enamel Cavity

Included Accessories

- 1 Rotisserie
- 1 Baking Tray
- 1 Chrome Baking Rack

Technical Specifications

- Gas Setting: LPG
- Gas Power: 2500W
- Electric Power: 2200-3100W
- 220-240V/50-60HZ
- Actual Dimensions: W597xD543xH597mm

Energy Rating

Class A

SE46061GB





Features

60cm Built-In Oven

- 65L Electric Oven
- 9 Multi-function Fan
- Defrost Function
- Mechanical Knobs with Timer
- Fan Forced Cooking & Ventilation System
- 5 Shelves Position with Moulded Side Racks
- Interior lamp: 25W

Safety

• Double Glazed Ventilated Cool Door

Cleaning

- Enamelkleen Oven Interior
- Fully Removable Door

Included Accessories

- 1 Rotisserie
- 1 EnamelKleen Baking Tray
- 2 Chrome Baking Racks

Technical Specifications

- Max Power: 3000W
- 220-240V/50-60Hz
- Max Current: 14A Actual Dimensions:
- W595xD575xH595mm

Energy Rating

Class A

SE465091EX





WEBBER 21 20 **WEBBER**

Compact Ovens: Harmonie Collection Offering you the best of all worlds!

Webber offers you a diverse range of Compact Ovens - The Harmonie Collection that offers you the best of both worlds! Combining speed and traditional cooking, these ovens are ideal complementary add-ons for your standard ovens or on its own.

Select your ideal combination of cooking functions be it bake, steam, roast, grill or microwave; or all these functions in one oven!



VARIOUS COOKING METHODS ON THE COMPACT OVENS:



MICROWAVES

Microwaves cooks food from inside out with speed and precision to save time & energy.



GRILL

Grills uses the radiant heat from the top grill of the oven to quickly seals and



CONVENTION

In this mode, the heating element around the an provides fast & high cooking temperatures up to 240°C for fast & even cooking.



PURE STEAM

Steam is generated to surround the food in a "water bath" to gently cook whilst retaining the food's vitamins, minerals & textures.



STEAM ASSISTED

In MA4343X, steam can added during the roasting or microwaving process to retain the moisture and textures of delicate food such as poultry & fish.



COMBINATION

Depending on models and functions selected, you can use a combination of 2 or more cooking methods eg. Mircowave with Steam for best cooking results in the shortest time!

Note: Not all models have all the above cooking functions, please refer to individual product's specifications

The All-In-One Oven MA434X

YOUR VERY OWN MASTERCHEF OVEN

This revoluntionary Convention - Mircrowave - Steam Oven is a wonderful multi-tasker. You can use the oven with a combination of cooking mode (eg. Grill with Steam or Microwave with Convection on its own i.e pure steaming or just convection cooking.

UNQIUE IN THE MARKET

The Webber MA4343X Oven is equipped with revoluntionary technology that allows you to achieve best cooking results with energy and space savings whilst harnessing the benefits of speed, efficiency, convenience to achieve wonderful cooking results.



The benefits of steam cooking: Combi Steam & Pure Steam

STEAM ASSISTED

In MA4343X, steam is used to add moisturze into the food while roasting or microwaving; to ensure moist and tender meats or maintaining the delicate taste & texture of seafood and desserts.

PURE STEAM

In MS4341X, gentle steam is generated without high pressure to immerse the food in a water bath; gently cooking the food items without compromising the taste, texture and appearance of the food while retaining the vitamins and minerals in the food!



VARIOUS FUNCTIONS OF PURE STEAM OVEN:

The MS4341X Pure Steam oven is a versatile kitchen tool that offers more than just steam cooking. It can also be used for the following:

GENTLE COOKING

Taste the real freshness of your food without any seasonings or addition of oils or fats!



REHYDRATING

Great for adding moisture and crunch to dehydrated fruits



DEFROSTING

Easily defrosts frozen food and vegetables without cooking



BLANCHING

To seal in the flavor and aromas of fresh vegetables and delicate ingredients



REHEATING

Delicate cuisines can be easily reheated without compromising texture or drying out



KEEPING WARM

Food can keep warm for up to an hour after cooking witho opening the door



COMPACT OVENS: THE HARMONIE COLLECTION COMPACT OVENS: THE HARMONIE COLLECTION

Features

45cm Compact Oven

- 34L Convection + Microwaves +
- Top Grill
- Convection Fan & Heater
- Stainless Steel Cavity
- Stainless Steel Front + Handle
- 20 Auto Menu
- Steam Cooking Range: 50°C to 100°C
- Defrost by Weight
- End of Cooking Signal
- Timer: 95 minutes
- Fast Preheating 5 min to 230°C
- Interior Light

Safety

- Overheat Protection
- Short-circuit Protection
- Child Safety Lock

MA4343X











Features

45cm Compact Oven

- 44L Convection + Microwaves
- Top Grill
- Convection Fan & Heater
- Stainless Steel Cavity
- Stainless Steel Front + Handle
- Microwave Distribution: Turntable
- Turntable Diameter: 360mm
- 10 Auto Menu
- Defrost by Weight
- 3 Combine Cooking Type
- End of Cooking Signal
- Timer: 95 minutes
- Fast Preheating 5 min to 230°C
- Interior Light

Safety

- Overheat Protection
- Short-circuit Protection
- Child Safety Lock

Included Accessories

• 1 Long Grill Rack

Included Accessories

• 1 Long Grill Rack

• 1 Short Grill Rack

5 Levels

• 1 Fnamel Grill Rack

Technical Specifications

• Microwaves Output: 900W /

• Top Grill Power: 1200W

• Steam Output: 1500W

• Water Tank: 1.2L

• 220-240V/50-60HZ

 Max Output: 20A Actual Dimensions:

• Convection Heater: 1750W

W594xD550xH454.5mm

- 1 Short Grill Rack
- 1 Enamel Grill Rack

Technical Specifications

- Microwaves Output: 900W / 5 Levels
- Top Grill Power: 1750W
- Convection Heater: 1750W
- 220-240V/50-60HZ Max Output: 20A
- Actual Dimensions:
- W594xD550xH454.5mm

MC4442X







Features 45cm Compact Oven

- 34L Pure Steam
- Stainless Steel Cavity
- Sensor Touch Digital Control
- Stainless Steel Front + Handle
- Touch Digital Control • Steam Cooking Range:
- 50°C to 100°C
- 20 Auto Cooking Menus
- Defrost by weight
- Timer: 95 minutes
- Interior Light

Safety

- Overheat Protection
- Child Safety Lock

• 1 Baking Tray

Technical Specifications

Included Accessories

- Steam Power: 1550W
- Water Tank: 1.2L
- 220-240V/50-60HZ
- Actual Dimensions: W594xD550xH454.5mm

MS4341X













Features

38cm Compact Oven

- 28L Microwaves + Grill
- Stainless Steel Cavity
- Stainless Steel Front • Knob & Soft Touch Controls
- Defrost Programme
- 2 Combine Cooking Type
- 10 Auto Menu
- Defrost by Weight
- Defrost by Time Electronic Clock
- +30 Sec Selection
- Speed Cooking
- End of Cooking Signal
- Interior Light

Safety

- Safety Cut Off
- Permatron Protection
- Child Safety Lock

Included Accessories

- 1 Glass Tray
- 1 Grill Rack

Technical Specifications

- Microwaves Output: 900W • Grill Power: 1000W
- 220-240V/50-60HZ
- Max Output: 10A Actual Dimensions: W560xD500xH380mm

MG4281X











26 WEBBER WEBBER 27

Induction Hobs: The Prazision Collection Experience cold heat technology

Induction technology is the safest form of cooking. Webber Induction Hobs are equipped with Auto Pan Detection sensor, Over heating protection, Overflow protection, Auto Switch Off, Child-lock protection and Power Surge protection.

As heat is induced directly in the cookware without heating up the hob's surface area, the hob's surface and the surrounding ambient temperature remains cool and safe to touch.





FAST, POWERFUL & PRECISE COOKING CONTROLS

Webber induction hobs allow you to prepare all kinds of cuisines with its adaptable cooking power. With up to 9 heat settings, you can choose the most gentle (50w) for melting of chocolates to the most intense (2500W) for deep frying or fast boiling. Due to its instantaneous rise in temperature, the boiling point is achieved at least twice faster than conventional hobs!



CONSTANT & UNIFORM HEAT

The heat generated on induction cooking is uniform and even, making it ideal for preparing pancakes, crepes as well as fast searing of red meat with its constant and intense heat!



SIMPLE & EASY TO USE

Webber Induction Hobs are pleasant and easy to use due to its cool cooking surface and sleek design with no protrusions. Spills and stains are easily removed and cleaning is a breeze.

With a 99 min timer that automatically switches the cooking zone off, there is no need to watch over your cooking!




GREEN COOKING

Induction cooking reduces the user's risks of exposure to carcinogenic carbon particles since there is no open flame or carbon emission during the heating process. The hob's vitroceramic hob is also produced by Eurokera in France, with no harmful components to the environment. As there are no crevices on the hob's surface and no burnt on stains, there is also no need for household cleaning chemicals!



ENERGY SAVINGS

Induction cooking offers a host of benefits especially in the energy savings. Compared to gas hobs, induction harnesses up to 83% of the energy used to heat the exact diameter of the cookware compared to only 50% on gas cooking!



TIME SAVINGS

Webber induction heats up twice faster than a ceramic or gas hob because the heat is instantaneous with all energy directed into the cookware instead of heating the hob's surface!.

INDUCTION HOBS: THE PRAZISION COLLECTION VITROCERAMIC HOBS


Features

60cm Induction Hob

- 4 Induction Zones with auto cookware size adaptation
- Front Left: 1500W
- Front Right: 2500W
- Rear Left: 2500W
- Rear Right:1500W
- French Eurokera Vitroceramic Glass Top
- Sensor Touch Controls
- 99 Mins Digital Timer
- 9 Cooking Power Level

<u>Safety</u>

- Automatic Pan Sensor Safety
- Automatic Safety Switch Off
- Residual Heat Indicators
- Safety Pack System
- Child lock





BI4604B





Features

60cm Vitroceramic Hob

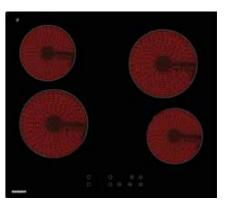
- 4 Vitroceramic Zones
- Front Left: 200mm 1800W
- Front Right: 165mm 1200W
- Rear Left: 165mm 1200W
- Rear Right: 200mm 1800W
- French Eurokera Vitroceramic Glass Top
- Sensor Touch Controls
- 99 Mins Digital Timer
- 9 Cooking Power Level

Safety

- Automatic Safety Switch Off
- Residual Heat Indicators
- Safety Pack System
- Child lock

BV4604B

- **Technical Specifications**
- Total Power: 6000W • 220-240V/50-60Hz
- Max Output: 15A
- Actual Dimensions: W590xD520xH55mm











Features

30cm Induction Hob

- 2 Induction Zones with auto cookware size adaptation
- Front: 1500W
- Rear: 2500W
- French Eurokera Vitroceramic Glass Top
- Sensor Touch Controls
- 99 Mins Digital Timer
- 9 Cooking Power Level

Safety

- Automatic Pan Sensor Safety Automatic Safety Switch Off
- Residual Heat Indicators
- Safety Pack System
- Child lock

Technical Specifications

Technical Specifications

• Total Power: 7000W

• 220-240V/50Hz

• Max Output: 15A

Actual Dimensions:

W590xD520xH60mm

- Total Power: 3500W
- 220-240V/50Hz
- Max Output: 13A
- Actual Dimensions: W288xD520xH56mm

BI4302B













Features

30cm Vitroceramic Hob

- 2 Vitroceramic Zones
- Front: 165mm 1200W
- Rear: 200mm 1800W
- French Eurokera Vitroceramic
- Glass Top
 Sensor Touch Controls
- 99 Mins Digital Timer
- 9 Cooking Power Level

Safety

- Residual heat indicators
- Safety Pack System

- Automatic Safety Switch Off
- Child lock

Technical Specifications

- Total Power: 3000W
- 220-240V/50-60Hz
- Max Output: 13A
- Actual Dimensions: W288xD520xH55mm

BV4302B









WEBBER 31 30 **WEBBER**

Asian Gas Hobs: The Stärke Collection

With Asian cooking, fast, powerful and even heating is required to bring out the flavour, and taste yet at the same time; preserves the food texture. Webber's Stärke Collection of gas hobs is designed to offer you the ultimate convenience, gas and time savings and ease of cooking!





POWERFUL, FAST & EVEN HEATING

The new series of Asian Gas Hobs boast of top aspiration technology & 5 injectors burners for added safety & better air ventilation resulting in higher & stronger gas power. With wok burners equipped with 5.0kW power on triple ring burners, you also save on gas consumption & cooking time!



HEAT RESISTANCE BURNERS

Equipped with cast iron wok and grid supports and brass burners that withstand heat up to 800°C, you can be assured of the fastest heat transfer and the most efficient cooking.

Brass burners and caps with self interlocking system means easy & fuss free cleaning.



ADDED SAFETY & CONVENIENCE

All the Asian style Gas Hobs are equipped with the flame safety device from renowned Orkli.

The 8mm tempered glass top are certified by international lab testing standards.

Integrated battery ignition means you can easily turn on the gas burner with a single hand movement.



32 WEBBER^{*} 33

ASIAN GAS HOBS: THE STÄRKE COLLECTION ASIAN GAS HOBS: THE STÄRKE COLLECTION

Features

80cm Asian Gas Hob

- Gas on Glass 2 Burners
- 2 Triple Ring Wok Burners: 5.0kW • Integrated Battery Ignition: Pulse Igniter (DC1.5V)
- 8mm Tempered Glass
- Cast Iron Pan Supports
- Teflon® Coating Water Plate
- 1 Wok Adaptor

<u>Safety</u>

Orkli Gas Safety Device

Technical Specifications

• Actual Dimensions: W780xD450xH130mm

Technical Specifications

Actual Dimensions:

W685xD405mm

W780xD450xH130mm • Built in Dimensions:

• Built in Dimensions: W685xD405mm

BGA4802B



Features

60cm Asian Gas Hob

- Gas on Glass 4 Burners

- 1 Triple Ring Burner: 5.0kW
 2 Semi-Rapid Burner: 2.5kW
 1 Auxillary Burner: 1.0kW
- Integrated Battery Ignition: Pulse Igniter (DC1.5V)
- 8mm Tempered Glass
- Cast Iron Pan Supports
- Teflon® Coating Water Plate
- 1 Wok Adaptor

Safety

• Orkli Gas Safety Device

Technical Specifications

- Actual Dimensions: W590xD520xH130mm
- Built in Dimensions: W555xD475mm

BGA4604B



Features

80cm Asian Gas Hob

- Gas on Glass 3 Burners
- 2 Triple Ring Wok Burners: 5.0kW
 1 Semi-Rapid Burner: 2.5kW
- Integrated Battery Ignition: Pulse Igniter (DC1.5V)
- 8mm Tempered Glass
- Cast Iron Pan Supports
- Teflon® Coating Water Plate
- 1 Wok Adaptor

Safety

• Orkli Gas Safety Device

BGA4803B



34 **WEBBER*** WEBBER 35

Gas on Glass and Stainless Steel Hobs: The Leicht Collection

Look no further for the most functional and sleek design gas hobs. The Leicht collection of gas hobs boasts of beautiful glossy glass tops and luxurious stainless steel finishes. Perfect for every home kitchen!





TRIPLE RING BURNER & ONE- HAND IGNITION

High wok power of up to 3.4kW with triple ring boasts of fast and even cooking!

Integrated battery ignition means one hand operation for added convenience!



CAST IRON GRIDS & WOK BURNER

High quality cast iron grids and burners offer long lasting durability and stability!

Wok support are provided for every hob for added safety and convenience.



TEMPERED GLASS & FLAME SAFETY DEVICE FOR SECURITY

The 8mm tempered glass top are certified & QC with international lab testing standards

All gas hobs come with the flame safety device for added peace of mind.



GAS ON GLASS HOBS: THE LEICHT COLLECTION GAS ON GLASS HOBS: THE LEICHT COLLECTION

Features

90cm Gas Hob

- Gas on Glass 4 Burners
- 1 Triple Ring Burners: 3.4kW1 Rapid Rapid Burner: 2.4kW
- 1 Semi Rapid Burner: 1.8kW • 1 Auxiliary Burner: 1.0kW
- Integrated Battery Ignition: Pulse Igniter (DC1.5V)
- 8mm Tempered Glass
- Cast Iron Pan Support
- 1 Wok Adaptor

Safety

Gas Safety Device

<u>Technical Specifications</u>

• Actual Dimensions:

• Built in Dimensions:

W840xD480mm

W874xD510xH100mm



BG4904B



Features

70cm Gas Hob

- Gas on Glass 3 Burners
- 2 Triple Ring Burners: 3.4kW1 Semi Rapid Burner: 1.8kW
- Integrated Battery Ignition: Pulse Igniter (DC1.5V)
- 8mm Tempered Glass
- Cast Iron Pan Support
- 1 Wok Adaptor

<u>Safety</u>

Gas Safety Device

Actual Dimensions: W684xD510xH100mm

Technical Specifications

• Built in Dimensions: W560xD480mm

BG4703B



Features

90cm Gas Hob

- Gas on Glass 3 Burners • 2 Triple Ring Burners: 3.4kW
- 1 Semi Rapid Burner: 1.8kW
- Integrated Battery Ignition: Pulse Igniter (DC1.5V)
- 8mm Tempered Glass
- Cast Iron Pan Support
- 1 Wok Adaptor

Safety

Gas Safety Device

Technical Specifications

- Actual Dimensions: W874xD510xH100mm
- Built in Dimensions: W840xD480mm

BG4903B



Features

70cm Gas Hob

- Gas on Glass 2 Burners • 2 Triple Ring Burners: 3.4kW
- Integrated Battery Ignition: Pulse Igniter (DC1.5V)
- 8mm Tempered Glass
- Cast Iron Pan Support
- 1 Wok Adaptor

Safety

• Gas Safety Device

Technical Specifications

- Actual Dimensions:
- W584xD510xH100mm • Built in Dimensions: W560xD480mm

BG4702B



38 **WEBBER*** WEBBER 39 GAS ON GLASS HOBS: THE LEICHT COLLECTION GAS ON GLASS HOBS: THE LEICHT COLLECTION

Features

60cm Gas Hob

- Gas on Glass 4 Burners
- 1 Triple Ring Burner: 3.4kW1 Rapid Burner: 2.4kW
- 1 Semi Rapid Burner: 1.8kW • 1 Auxiliary Burner: 1.0kw
- Integrated Battery Ignition: Pulse Igniter (DC1.5V)
- 8mm Tempered Glass
- Cast Iron Pan Support
- 1 Wok Adaptor

Safety

Gas Safety Device

Technical Specifications

- Actual Dimensions: W584xD510xH100mm
- Built in Dimensions: W560xD480mm

BG4604B



Features

30cm Gas Hob

- Gas on Glass 2 Burners
- 1 Triple Ring Burner: 3.4kW • 1 Semi Rapid Burner: 1.8kW
- Integrated Battery Ignition: Pulse Igniter (DC1.5V)
- 8mm Tempered Glass
- Cast Iron Pan Support
- 1 Wok Adaptor

Safety

Gas Safety Device

Technical Specifications

• Actual Dimensions: W294xD510xH100mm • Built in Dimensions: W270xD480mm

BG4302B



Features

30cm Gas Hob

- Gas on Glass 1 Burner
- 1 Triple Ring Burner: 3.4kW
- Integrated Battery Ignition: Pulse Igniter (DC1.5V)
- 8mm Tempered Glass
- Cast Iron Pan Support
- 1 Wok Adaptor

<u>Safety</u>

Gas Safety Device

• Actual Dimensions: W294xD510xH100mm

Technical Specifications

• Built in Dimensions: W270xD480mm

BG4301B



40 **WEBBER** WEBBER^{*} 41 GAS ON STAINLESS STEEL HOBS: THE LEICHT COLLECTION GAS ON GLASS HOBS: THE LEICHT COLLECTION

Features

90cm Gas Hob

- Gas on Stainless Steel-3 Burners
- 2 Triple Ring Burners: 3.4kW
- 1 Semi Rapid Burner: 1.8kW • Integrated Battery Ignition: Pulse Igniter (DC1.5V)
- 6mm Stainless Steel
- Cast Iron Pan Support
- 1 Wok Adaptor

Safety

• Gas Safety Device



Features

70cm Gas Hob

- Gas on Stainless Steel-2 Burners
- 2 Triple Ring Burners: 3.4kW • Integrated Battery Ignition: Pulse Igniter (DC1.5V)
- 6mm Stainless Steel • Cast Iron Pan Support
- 1 Wok Adaptor

<u>Safety</u>

Gas Safety Device

Technical Specifications

Technical Specifications

• Actual Dimensions:

• Built in Dimensions:

W840xD480mm

W870xD500xH100mm

- Actual Dimensions: W680xD500xH100mm
- Built in Dimensions: W560xD480mm

BS4702X

BS4604X

BS4903X



Features

60cm Gas Hob

- Gas on Stainless Steel 4 Burners Total Power: 6000W
- 1 Triple Ring Burner: 3.4kW
- 1 Rapid Burner: 2.4kW
- 1 Semi Rapid Burner: 1.8kW • 1 Auxiliary Burner: 1.0kW
- Integrated Battery Ignition: Pulse Igniter (DC1.5V)
- 6mm Stainless Steel
- Cast Iron Pan Support
- 1 Wok Adaptor

<u>Safety</u>

Gas Safety Device



Technical Specifications

- 220-240V/50-60Hz
- Max Output: 15A
- Built in Dimensions:
- W580xD500xH100mm • Built in Dimensions:
- W560xD480mm

Features

30cm Gas Hob

- Gas on Stainless Steel 2 Burners
- 1 Triple Ring Burner: 3.4kW1 Semi-Rapid Burner: 1.8kW
- Integrated Battery Ignition: Pulse Igniter (DC1.5V)
- 6mm Stainless Steel
- Cast Iron Pan Support
- 1 Wok Adaptor

<u>Safety</u>

• Gas Safety Device

Technical Specifications

- Actual Dimensions: W290xD500xH100mm
- Built in Dimensions: W270xD480mm

BS4302X



Features

30cm Gas Hob

- Gas on Stainless Steel 1 Burner • 1 Triple Ring Burner: 3.4kW
- Integrated Battery Ignition: Pulse Igniter (DC1.5V)
- 6mm Stainless Glass
- Cast Iron Pan Support
- 1 Wok Adaptor

Safety

• Gas Safety Device

Technical Specifications

- Actual Dimensions:
- W290xD500xH100mm • Built in Dimensions: W270xD480mm

BS4301X



WEBBER 43 42 **WEBBER**

Suction Hoods For fresher & cleaner air

Webber's range of hoods are certified by Intertek for the following, particularly the actual suction power & sound level (Acoustical and Airflow Testing for HVAC Equipments); unlike uncertified brands which tend to overstate the hoods' airflow by up to 25%.

Intertek is an internationally recognised laboratory for testing, inspecting and certifying products to ensure their quality, safety & efficiency. Products certified by Intertek are internationally recognised to meet quality, health, environmental, safety and social accountability standards for all markets in the world.

In this catalogue, we have stated the suction power of our hoods according to Intertek standards and based on open air flow (for easy comparison to non- certified hoods from other suppliers). Webber combines technologies with nature to bring you fresh smelling air in your kitchen to make cooking a breeze.





HIGH SUCTION POWER ENGINE MOUNTED ON ALUMINIUM DIE CAST

Boasting high suction power up to 1200m3/h, Webber hoods are strong yet stable and silent with aluminium mounting.



SLEEK & MODERN DESIGNS WITH SMART FEATURES

Webber hoods are designed to complement our range of built in ovens and hobs. Sleek and attractive, they are also equipped with various sensor and soft touch controls and features like LEDs and timers.



ENERGY SAVINGS AND EFFICIENT

All hoods are fitted with extra bright energy-savings LED lights to enhance your cooking experience.



GRÜN IONISER

Negative lons are naturally occurring in areas near waterfalls; and they effectively remove bacteria and allergens while purifying the environment. Webber brings these features to your home with a built in ioniser in the hood.



CARBON FILTERS

Carbon filters are equipped on all Webber hoods to remove odours and to keep the ambience air fresh and clean smelling. They are easily replaceable to keep your kitchen fresh smelling year after year!



METALLIC FILTERS

Webber offers 3 or 5 layer metallic filters to effectively trap oil residue during heavy cooking.

The metallic filters on our hoods can be easily cleaned by placing them under running soapy water.

ISLAND HOODS ISLAND HOODS

Features

90cm Island Hood

- White Marble Finish
- Select your ideal controls: - Infra Light Sense control
- Control by hands movements
- Remote Control
- Bluetooth
- Phone Android App
- Carbon Filters
- Peripheral Suction Recirculating Type

HA4901V



Features

90cm Island Hood

- Stainless Steel with Black Glass Panel
- Tempered Curved Glass Canopy
- Touch Controls with LED Display
- 3 Power Levels
- 4 LED Lights
- 2 pcs of 5-Layer Aluminium Grease Filters
- Carbon Filters
- Grün loniser
- Turbo Motor mounted on Metallic Housing
- Recirculating or Exhaust Type

Technical Specifications

- Maximum outflow: 1200m³/h
- INTERTEK certified Air flow: 1000m³/h
- Motor Power: 320W
- Energy Savings LED Lamp: 4x1.5W
- 220-240V / 50-60Hz
- Actual Dimensions: W900xD600xH (670-1150)mm

Included Accessories

- 2 Sliding Chimney 600 + 600mm1 Extensible Ducting Tube:
- ø150mm



Features

90cm Island Hood

- Stainless Steel with Black Glass Panel Maximum outflow: 1200m³/h
- Digital Clock & Timer
- 3 Power Levels
- 4 LED Lights
- 3 pcs of 5-Layer Aluminium Grease Filters
- Carbon Filters
- Grün loniser
- Turbo Motor mounted on Metallic Housing
- Recirculating or Exhaust Type

Technical Specifications

- Touch Controls with LCD Display INTERTEK certified Air flow: 1000m³/h
 - Motor Power: 320W

Technical Specifications

Motor Power: 210W

• 220-240V / 50-60Hz

750m³/h

• Maximum outflow: 900m³/h

• INTERTEK certified Air flow:

• Energy Savings LED Lights

Actual Dimensions: W900xD500

- Energy Savings LED Lamp: 4x1.5W
- 220-240V / 50-60Hz
- Actual Dimensions: W900xD600xH (650-1150)mm

Included Accessories

- 2 Sliding Chimney 600 + 600mm
- 1 Extensible Ducting Tube: ø150mm

HS4902B



Features

90cm Island Hood

- Tempered glass canopy Touch Controls with LCD Display
- 3 Power Levels
- 4 LED Lights
- 2 pcs of 5-Layer Aluminium
- Grease Filters Carbon Filters
- Grün loniser
- Turbo Motor mounted on Metallic Housing
- Recirculating or Exhaust Type

Technical Specifications

- Maximum outflow: 1200m³/h
- INTERTEK certified Air flow: 1000m³/h
- Motor Power: 320W
- Energy Savings LED Lamp: 4x1.5W
- 220-240V / 50-60Hz
- Actual Dimensions: W900xD600xH (636-1150)mm

Included Accessories

- 2 Sliding Chimney 600 + 600mm
- 1 Extensible Ducting Tube: ø150mm

HS4904B

HS4903B



WEBBER[®] 47 46 **WEBBER**

WALL MOUNT HOODS WALL MOUNT HOODS

Features

90cm Wall Mount Hood

- Stainless Steel
- Push Buttons Control
- 3 Power Levels
- 2 LED Lights
- 3 pcs of 5-Layer Aluminium Grease Filters
- Carbon Filters
- Grün loniser
- Turbo Motor mounted on Metallic Housing
- Recirculating or Exhaust Type

Technical Specifications

- Maximum outflow: 900m³/h
- INTERTEK certified Air flow: 750m³/h
- Motor Power: 210W
- Energy Savings LED Lamp: 2x1.5W
- 220-240V / 50-60Hz
- Actual Dimensions: W900xD500xH (548-1000)mm

Included Accessories

- 2 Sliding Chimney 500 + 500mm
- 1 Extensible Ducting Tube: ø150mm

HD4901X



Features

90cm Wall Mount Hood

- Stainless Steel with Black Glass Panel
- Tempered Curved Glass Canopy
- Touch Controls with LED Display
- 3 Power Levels
- 2 LED Lights
- 2 pcs of 5-Layer Aluminium Grease Filters
- Carbon Filters
- Grün Ioniser
- Turbo Motor mounted on Metallic Housing
- Recirculating or Exhaust Type

Technical Specifications

- Maximum outflow: 1200m³/h
- INTERTEK certified Air flow: 1000m³/h
- Motor Power: 320W
- Energy Savings LED Lamp: 2x1.5W
- 220-240V / 50-60Hz
- Actual Dimensions: W895xD500xH (560-1000)mm

Included Accessories

- 2 Sliding Chimney 500
- + 500mm
- 1 Extensible Ducting Tube: ø150mm

HD4903B



Features

90cm Wall Mount Hood

- Stainless Steel with Black Glass Panel
- Touch Controls with LCD Display
- Digital Clock & Timer
- 3 Power Levels 2 LED Lights
- 3 pcs of 5-Layer Aluminium Grease Filters
- Carbon Filters
- Grün loniser
- Turbo Motor mounted on Metallic Housing

• Recirculating or Exhaust Type

Technical Specifications

- Maximum outflow: 1200m³/h
- INTERTEK certified Air flow: 1000m³/h
- Motor Power: 320W
- Energy Savings LED Lamp: 2x1.5W
- 220-240V / 50-60Hz
- Actual Dimensions: W900xD500xH (550-1030)mm

<u>Included Accessories</u>

- 2 Sliding Chimney 500 +
- 1 Extensible Ducting Tube: ø150mm

HD4902B



Features

60cm Wall Mount Hood

- Stainless Steel with Black Glass Panel
- Touch Controls with LED Display
- 3 Power Levels
- 2 LED Lights • 1 pcs of 5-Layer Aluminium Grease Filters
- Carbon Filters
- Grün loniser
- Turbo Motor mounted on Metallic Housing
- Recirculating or Exhaust Type

Technical Specifications

- Maximum outflow: 1200m³/h
- INTERTEK certified Air flow: 1000m³/h
- Motor Power: 320W
- Energy Savings LED Lamp: 2x1.5W
- 220-240V / 50-60Hz
- Actual Dimensions: W595xD500xH (560-1000)mm

<u>Included Accessories</u>

- 2 Sliding Chimney 500 +
- 1 Extensible Ducting Tube:

HD4603B



WEBBER 49 48 **WEBBER**

WALL MOUNT / TELESCOPIC HOODS SLIM LINE / CLASSIC HOODS

Features

90cm Wall Mount Hood

- Stainless Steel with Black Glass Panel
- Touch Controls with LCD Display
- 3 Power Levels
- 2 LED Lights
- 2 pcs of 5-Layer Aluminium Grease Filters
- Carbon Filters
- Grün loniser
- Turbo Motor mounted on Metallic

Technical Specifications

- Maximum outflow: 1200m³/h
- INTERTEK certified Air flow: 1000m³/h
- Motor Power: 320W
- Energy Savings LED Lamp: 2x1.5W
- 220-240V / 50-60Hz
- Actual Dimensions: W900xD500xH (526-1000)mm

Included Accessories

- 2 Sliding Chimney 500 + 500mm1 Extensible Ducting Tube: ø150mm

HD4904B



Features

90cm Slim Hood

- Stainless Steel
- Built in or under Cabinetry
- Push Buttons Control
- Double Sealed Motors 3 Power Levels
- 2 LED Lights3 pcs of Triple-Layer Aluminium Grease Filters
- Recirculating Type

Technical Specifications

- Maximum outflow: 600m³/h
- Motor Power: 220V
- Energy Savings LED Lamp: 2x1.5W
- 220-240V / 50-60Hz
- Actual Dimensions: 900x420x120mm

Included Accessories

- 2 pcs Carbon Filters
- 1 Extensible Aluminium Ducting Tube: ø150mm

HC4901X



Features

90cm Telescopic Hood

- Stainless Steel with Black Glass Panel
- Sensor Touch Controls
- Single Sealed Motor
- 3 Power Levels 2 LED Lights
- 2 pcs of Triple-Layer Aluminium Grease Filters
- Recycling & Exhaustion Type

Technical Specifications

- Maximum outflow: 600m³/h
- Motor Power: 200V/120W
- Savings LED Lamp: 2x15W
- 220-240V / 50-60Hz
- Actual Dimensions: Pls refer to Technical Specifications

Included Accessories

- 2pcs of Carbon Filters (For
- Recycling Mode)

 1 Extensible Aluminium Ducting Tube: ø150mm (For Exhaustion Mode)

HT4901B



Available with in 60cm design with same specification HT4601B

Features

90cm Slim Hood

- Stainless Steel
- Wall Mounted or for Built under Cabinetry
- Sensor Touch Control
- LED Digital Timer
- Double Sealed Motors • 3 Power Levels
- 2 Lights
- 3 pcs of Triple-Layer Aluminium Grease Filters
- Recirculating Type

Technical Specifications

- Maximum outflow: 500m³/h
- Motor Power: 90W x 2
- Fluorescent Lamp: 2 x 40W • 220-240V / 50Hz
- Actual Dimensions:
- 900x480x140mm

Included Accessories

- 2 pcs Carbon Filters
- 1 pc Outlet pipe holder
- 1 pc Adaptor

HC4903X



Outdoor Cooking System: The Outsign Collection

Webber offers you an exclusive outdoor cooking system for creative food preparation.

Created by professional chefs in France and crafted with the most robust and high quality materials, you can be assured of a perfect outdoor cooking experience!

Equipped with a star shaped grill powered by portable LPG gas for even and fast heating, the cast iron plancha is perfect for fast searing, grilling and cooking.





FAST AND EFFICIENT COOKING!

With 52cm diameter cooking surface, the maximum temperature can go up to 300°C in just 7 minutes!

The heat setting can be easily adjusted for fast and even cooking in all seasons!



SAFE & EASY TO USE

With safety features such as a low gravity centre and patented double panels to prevent burns; and thermocouple gas safety; you can enjoy a perfect outdoor cooking experience with total peace of mind!



DESIGNED FOR PROFESSIONAL USE!

Available on its own or with a host of accessories to form different configurations, this unique outdoor system aims to create a focal point for all your outdoor entertainment events!

Set up a cocktail area with the round glass table accessory; a buffet table with the extended table or combine both to create a live cooking counter easily; perfect for family gatherings or professional culinary events.



For serious outdoor enjoyment!

Set up a cocktail area with the round glass table accessory; a buffet table with the extended table or combine both to create a live cooking counter easily; perfect for family gatherings or professional culinary events.



Features

Outdoor Cooking System

- Free standing System for use with LPG gas cylinder52cm Cast Iron Plancha
- Retractable wheels
- Adjustable Heat Settings: 110°C to 290°C
 Achieve 280°C in just 10 minutes

- Stabilized Temperature controlled by thermostat
 Star shaped Burner for fast & even heat distribution

Safety

- Increased StabilityHeat Insulating Walls
- Protective Awning
- Flame Failure Device

Technical Specifications

- Cast Aluminium Shell, Polyester PaintElectro-polished Stainless Steel
- Enameled Cast Iron
- Nickel-chrome Plated Burner
- Crimp & Screw Assembly

ACCESSORIES



AS03-BT - Banquet Table



AS01-SS – Side Table AS04-SC – Silicon Cover for Convection Cooking

AS02-RS – Round Glass Table

FOS901W (WHITE)



Also available in customised colours and finishes



54 WEBBER* WEBBER 55

Wine Cellars: The Weinefest Collection Optimal Wine Storage

Webberwine cellars are created to replicate the real underground wine cellars' environment for optimal wine storage.





PRECISE TEMPERATURE CONTROLS

Equipped with an intelligent thermostat system which provides a temperature range of 5°C to 22°C, Webber wine cellars' temperatures can be easily adjusted for storing different types of wines!



DUAL TEMPERATURES IN ONE

Dual compartments in all Webber wine cellars allow you to set different temperatures in the same wine cellar for different wines!



UV PROTECTION WITH BLUE LEDS

Wines need to be protected from UV exposure to develop properly. Webber wine cellars are equipped with a triple Layer of UV Tinted Doors. The use of Diamond Blue LEDS instead of harsh white or halogen lights greatly reduces UV exposure to your precious wines!



CIRCULATING FAN COOLING FOR OPTIMAL TEMPERATURE CONTROLS

Built in circulating fan ensures cool air is distributed evenly throughout the wine cellar interior; avoiding any "warm spots"; thus providing a constant temperature for wine to fully mature & blossom.



ACTIVATED CARBON FILTER FOR ODOURS CONTROL

As wines are "living" products, smells and odours in the environment can affect their taste and smell. With the activated Carbon Filter, there is no risks of odours or smells affecting your precious vintages!



STABILITY & HUMIDITY CONTROL

For wines to develop and mature, stability is of utmost importance. Therefore, Webber wine cellars offer high quality wood shelves made from Sapele and a vibration-free compressor to reduce movements when you open or close the door.

Built in Humidity Controls in the wine cellars prevent corks from drying out and wines evaporating!

WEINEFEST COLLECTION WEINEFEST COLLECTION

Features

182 Bottles Wine Cellar

- Free Standing Dual Zone
- Electronic Temp Controls
- Temperature Range:5°C to 22°C
- Full Black Glass Door & Sides
- Intelligent Thermostat System
- Sapele Wood Shelvings
- Blue Diamond LED
- Activated Carbon Filter
- Humidity Controlled Interior
- Triple Ply Glass Door with UV Protection
- Anti-Vibration Compressor
- Embossed Interior for Enhanced Humidity Control
- Circulated Fan Cooling System
- Door Lock



Technical Specifications

- Rated Power: 120W
- 220-240V / 50Hz
- Actual Dimensions: W595 x D590 x H1800mm

Included Accessories

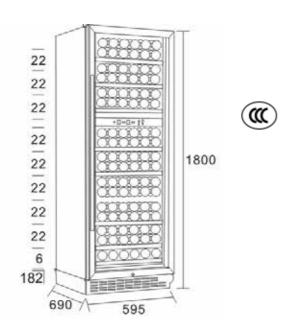
- 9 Sapele Wood Shelves
- Humidity Hydrator Bin

CWD182B





Storage Per Shelf



Features

51 Bottles Wine Cellar

- Built in / Built under Dual Zone
- Electronic Temp Controls
- Temperature Range:5°C to 22°C
- Full Black Glass Door & Sides
- Intelligent Thermostat SystemSapele Wood Shelvings
- Blue Diamond LED
- Activated Carbon Filter
- Humidity Controlled Interior
- Triple Ply Glass Door with UV Protection
- Anti-Vibration Compressor
- Embossed Interior for Enhanced Humidity Control
- Circulated Fan Cooling System
- Door Lock
- Adjustable Feet

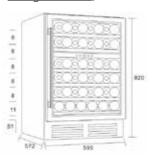
Technical Specifications

- Refridgerant: R600a
- Rated Power: 120W
- 220-240V / 50Hz
- Actual Dimensions: W595 x D575 x H820-870mm

Included Accessories

- 5 Sapele Wood Shelves
- Humidity Hydrator Bin

Storage Per Shelf:



CWD51B





Features

24 Bottles Wine Cellar

- Free Standing Dual Zone
- Electronic Temp Controls
 Temperature Range: Upper Zone: 7°C to 22°C
- Lower Zone: 12°C to 18°C
 Full Black Glass Door & Sides
- Full Door Handle
- Thermoelectric Cooling System
- Sapele Wood Shelvings
- Blue Diamond LED
- Humidity Controlled Interior
- Triple Ply Glass Door with UV Protection
- Compressor & Vibration Free
- Embossed Interior for Enhanced Humidity Control

Technical Specifications

- Refridgerant: R600a
- Rated Power: 120W220-240V / 50Hz
- Actual Dimensions:
- W450 x D525 x H730mm

Included Accessories

• 6 Sapele Wood Shelves

CWD24B



ℰ (®) (CB) (®) (®) RoHS (€

Water Dispenser: AquaStream

Pure drinking water at your fingertips!

Webber's unique water dispensers combines functionality with aesthetical appeals; offering pure water solutions for your modern homes and offices!

Using modern technology and a comprehensive 6 step filtration system to convert tap or bottled water into pure or alkaline water, you can now enjoy quality water effortlessly!





ENJOY HIGH QUALITY WATER WITH COST AND TIME SAVINGS

No more time spent on boiling, cooling and storing water. Enjoy boiling hot or icy cold water or room temperature water at just a touch of your fingertips! Select the ideal amount of water to dispense each time easily too with the customisable volume.



CONVERT TAP WATER INTO ALKALINE PURE DRINKING QUALITY WATER

Instead of buying bottled water and back-breaking water bottles installation, now you can enjoy fresh drinking water in the comfort of your own home or office! Enjoy instant preparations of hot and cold beverages!



TECHNOLOGICALLY ADVANCED

Webber water dispensers are equipped with up to 6-Level AquaPure Filtration System with Ultraviolet Germicidal Lamp to effectively filters impurities for fresh pure drinking water.



WATER PURITY CERTIFIED

Water quality after passing through Webber water dispensers are certified by SUCOFINDO (Indonesia independent laboratory to be 100% safe & suitable for human consumption; offering total assurance for you and your family's health!



TOTAL PEACE OF MIND

Wash your fruits & vegetables, prepare your favourite beverages, make ice cubes and cook with fresh purified water from the AquaStream water dispenser easily!



ENJOY THE HEALTH BENEFITS OF ALKALINE WATER

Enjoy the health benefits of alkaline water. Believed to support the body's wellness, rehydrates and detoxifies the body. Now you can enjoy these benefits readily.

Enjoy the health benefits of clean and pure water!

SLEEK DESIGNS FOR YOUR KITCHEN & OFFICE PANTRY

Comes in 7 colours to suit all designs and décor! The classy and sleek designs allow you to display your water dispenser on countertops for easy water access!

Available in 7 Classy Colours:

Glossy Black

Vanilla Ice

Sleek Silver



Sexy Red

Lime Green

Tangerine

Features

Point of Use Water Dispenser

- Touch Control TFT LCD Display
- Dispenses Hot / Cold. Room Temperature water
- One-Touch Water Dispensing
- Auto Amount Dispensing & Programmable Settings
- Flexible Temperature Settings
- Reboil Option
- 5-Levels AquaPure Filtration System
- Advanced Ultra Violet Germicidal Lamp with Lifespan Indicator
- Hot Water Protection Lock Child Protection Lock
- Energy Saving Timer
 Sleep Mode

- Simple DIY Filter Replacement

Technical Specifications

- Countertop Direct Connection to water supply
- Capacity: Hot Water Tank: 1.3L Cold Water Tank: 1.4L
- Heating Capacity: 15L / Hr • Cooling Capacity: 5L/Hr
- Low Power Consumption: Heater: 1500W Cooler: 128W UV Lamp: 11W
- 13amps Power Plug supplied
- Actual Dimensions: W300x D370 x H834mm

Included Accessories

• Filter with 5-Level Filtration System

Optional Accessories

- Filter with 6-Level Filtration System (Alkaline Water)
- Pump for connection to bottled water

AQUA01



Sexy Red

62 WEBBER* WEBBER 63

Ice Cream Maker: Genie Home made goodness!

Enjoy refreshing and homemade ice cream anytime you want, in the comfort of your own home!





HOME MADE GOODNESS!

With Webber Genie Ice Cream Maker, you can create traditional and new ice cream flavours and textures; depending on your requirements! Enjoy healthy fun treats with your family by customising what goes into your ice cream!



INSTANT ICE CREAM, NO MORE WAITING!

Create up to 2 Litres of instant Ice Cream, Gelato, Sorbet, Sherbet and frozen yogurt within an hour! No more freezing needed after mixing.



LOW ENERGY EFFICIENT COMPRESSOR

The efficient compressor instantly freezes your ice cream mixture during the preparation process. You can also turn on the freezing function to keep the ice cream frozen up to an hour after its ready.

Features

Fully Automatic Ice Cream Maker

- Touch Control with LCD DisplayBuilt in Compressor for immediate freezing within an hour
- 2L Capacity

- Does not require ice or pre-freezing in freezer
 Digital Timer: 0 to 60mins
 Elegant Stainless Steel with Black Glass Design
- Temperature Range: -18°C to 35°C
- Cooling Function to keep ice cream frozen up to an hour after ice cream is ready

 Can also be used to make Gelato, Sobert, Sherbet and
- frozen yogurt.

Technical Specifications

- Power: 150WRefrigerant: R134a
- Actual Dimesions:
- W285xD425xH262mm
- 13amps Power Plug Supplied

Included Accessories

• Removable Metallic Bowl with Mixing Blade

GENIE2000



64 WEBBER* WEBBER 65 Webber is proud to partner with one of Italy most established manufacturers of fine kitchen appliances! With more than 60 years of history, Bompani is continuing its traditions and passions for producing beautiful, handcrafted durable appliances for Webber.

The Webber by Bompani range is a partnership between Webber and Bompani to offer a range of products that combines authentic Italian style and origins with German quality & technology. These appliances are expressions of elevated quality, design and performance.

Every Webber by Bompani appliance is a flagship model that perfectly encapsulates our combined values of robustness, avant garde designs, energy efficiency and reliability to satisfy the most demanding connoisseur

MADE IN ITALY



Free Standing Cookers

Every Webber by Bompani Cooker is a masterpiece.

An embodiment of Italian craftsmanship & design; oozing timeless appeal & highly desired.

Whether it's the CLASSIC or PLATINUM DESIGN, you will appreciate its robustness and user-friendliness!







Features

Rustic Ivory with Gold Aethetics

- Electric Multifunction with 7 Functions
- 105L Oven Capacity
- Stainless Steel Side Racks
- Tangential Cooling Fan
- Analogic Programmer
- Triple Glazed Oven Door
- Tempered Glass Inner Counterdoor

GAS HOB

- 5 Burners with Integrated Electric
- 1 Triple Ring Wok Burner with 4kW
- 2 Rapid Burners with 2.8kW1 Semi Rapid Burner with
- 1.65kW
- 1 Auxillary Burner with 1kW
- Flame Failure Device
- Cast Iron Pan Supports
- Brass Finished Knobs and Handle
- Stainless Steel Splashback

Included Accessories

- 1 Rotisserie
- 1 Grid
- 1 Tray

Energy Rating

Class A

Technical Specifications

- Actual Dimensions: W1000 x D600 x H850-900mm
- Also available in Vintage Red FSCE100RED



FSCE100GOLD













Features

Stainless Steel Aesthetics

OVEN

- Electric Multifunction with 7 Functions
- 105L Oven Capacity
- Stainless Steel Side Racks Tangential Cooling Fan
- Touch Control Digital Programmer
- Triple Glazed Oven Door
- Tempered Glass Inner Counterdoor

- 5 Burners with Integrated Electric Ignition
- 1 Tripe Ring Wok Burner with 4kW2 Rapid Burners with 2.8kW
- 1 Semi Rapid Burner with 1.65kW 1 Auxillary Burner with 1kW
- Flame Failure Device
- Cast Iron Pan Supports Soft Touch Controls with
- Chromed Rings
 Stainless Steel Splashback

Included Accessories

- 2 Grid
- 1 Tray

Energy Rating

• Class A

Technical Specifications

 Actual Dimensions: W1000 x D600 x H850-900mm

FSME100X













Built In Electric Ovens

Webber by Bompani ovens boasts of intelligent features such as BOOSTER function for fast heating, up to 11 multifunctions for cooking all types of cuisines!

Easy to clean interior and End of Cooking Buzzer provide user-friendly features too!









Features

60cm Built in Oven

- 54L Electric Oven
- 11 Mutli-function Fan with BOOSTER for quick heating up (180°C in 8 mins)
- Special Pizza Function
- Touch Screen Electronic Controls Mark-free Stainless Steel
- Control Panel Electronic Timer with
- Programmable Start & End of Cooking
- Tangential Fan Cooking
- End of Cooking Buzzer Interior Lamp

Safety

- Glazed Glass Door
- Childlock Function

Cleaning

• Easy Clean Enamel Coating

Included Accessories

- 2 Grids1 Enamelled Baking Tray

Technical Specifications

- Max Power: 3000W
- 220-240V/50-60Hz
- Max Current: 14A • Actual Dimensions: W596 x D524 x H595mm

Energy Rating

Class A

BSE454112EX







Features

60cm Built in Oven

- 54L Electric Oven
- 8 Mutli-function Fan
- Knobs Contol • Mark-free Stainless Steel
- Control Panel Digital Timer with End
- of Cooking

 Tangential Fan Cooking
- End of Cooking Buzzer
- Interior Lamp

Safety

Glazed Glass Door

• Easy Clean Enamel Coating

Included Accessories

- 2 Grids
- 1 Enamelled Baking Tray

Technical Specifications

- Max Power: 3000W
- 220-240V/50-60Hz
- Max Current: 14A • Actual Dimensions: W596 x D524 x H595mm

Energy Rating

• Class A

BSE454081EX







Built In Microwaves Oven

The Webber by Bompani Microwaves Oven is one of the most multi-tasking appliance you could ever own!

With 8 different cooking programmes, you can use grill, defrost, microwave or use a combination of both for fast yet traditional cooking!









Features

Microwave Oven with Grill

- Stainless Steel with Glass
- 25L Capacity
- Electronic Controls
- LED ProgrammerMain Control Button with Red Backlit
- Push Button Door
- 8 Cooking Programmes:
- Microwave Cooking
- Combined Microwave & Grill
 Defrosting by Weight
 Automatic Reheat

- Auto Cook Programme - Multi-Cook Function
- 5 Microwave Power LevelsEnd of Cooking Buzzer
- Interior Light

<u>Safety</u>

Child Lock

Cleaning

• Easy Clean Stainless Steel Cavity

Included Accessories

- 31.5cm Crystal TurntableStainless Steel Oven Frame W595 x D400 x H388mm

Technical Specifications

- Microwave Power: 900WGrill Power: 1000W220-240V/50-60Hz

- Maximum Output: 10A

BMG4251X



















Built In Induction Hobs

Enjoy cooking on the Webber by Bompani Induction Hobs!

Equipped with BOOSTER function for fast heating & (Power Settings for flexible heat adjustments; and smart safety features such as Automatic Cookware Detection and Overflow Safety, you can enjoy safe & cool cooking at all times!









Features

60cm Induction Hob

4 Induction Zones with Auto Cookware Size Adaptation

- Front Left & Rear Right : 1500W Front Right & Rear Left: 1200W
- Black Vitroceramic Glass
- Sensor Touch Controls
- 9 Power Levels
- Cooking End TimerBooster Function for Quick Heat up


Safety

- Automatic Cookware Detection
- Child Lock
- Automatic Stop
- Overflow Device
- Residual Heat Indicator

Technical Specifications

- Total Power up to 2800W220-240V / 50-60Hz
- Max Output: 13A
- Actual Dimensions: W580 x D510 X H51mm

WBI604B







Features

30cm Induction Hob

2 Induction Zones with Auto Cookware Size Adaptation

- Front: 1500W
- Rear : 1200W
- Black Vitroceramic Glass
- Sensor Touch Controls
- 9 Power Levels
- Cooking End TimerBooster Function for Quick Heat up

Safety

- Automatic Cookware Detection
- Child Lock
- Automatic Stop
- Overflow Device
- Residual Heat Indicator

Technical Specifications

- Total Power up to 2000W
- 220-240V / 50-60Hz
- Max Output: 13A
- Actual Dimensions: W290 x D510 X H51mm

WBI302B





Built In Gas Hobs

The Gas Hobs in the Webber by Bompani range are thoughtfully designed and crafted with the finest materials.

Boasting a high 4kW tripe ring burner, you will be impressed with the even and fast cooking results!









Features

90cm Gas Hob

- Gas on Stainless Steel
- 5 Gas Burners:
- 1 Triple Ring: 4kW 1 Rapid Burner: 3kW 2 Semi Rapid: 1.75kW - 1 Auxillary : 1.0kW
- Integrated IgnitionCast Iron Pan Supports

<u>Safety</u>

Gas Safety Device

Technical Specifications

- Actual Dimensions: W890 x W510 x H40mm
- Built in Dimensions:
 W820 x D492mm

BBGAS4905X





Features

60cm Gas Hob

- Gas on Stainless Steel
- 4 Gas Burners:
- 1 Triple Ring: 4kW 2 Semi Rapid: 1.75kW 1 Auxillary : 1.0kW
- Integrated IgnitionCast Iron Pan Supports

<u>Safety</u>

Gas Safety Device

<u>Technical Specifications</u>

- Actual Dimensions: W600 x W510 x H40mm
- Built in Dimensions: W560 x D492mm

BBGAS4604X





Retro Fridges

The fun and wonderful collection of Webber by Bompani Retro Fridges make the best statements in design and technology!

With Class A++ energy savings features and a sleek, retro design available in both top and bottom mount fridge freezer configurations in 60 & 70cm widths, you can also pick from a fun range of colours to match your beautiful home!







Features

Retro Fridge 70cm Width

- Fridge Freezer (Bottom Mount Freezer)
- Energy Class: A++ Climate Class: T
- Multi Level NO FROST • Gross Volume: 415L
- Net Volume of Fridge: 285LNet Volume of Freezer: 97L
- Freezing Powers: 4 Stars
- Super Freeze
- Auto Defrost: Fridge and Freezer Crystal Shelves with Chrome
- Anti-Bacterial Inner Linings
- LED Illuminations

Cleaning

• Easy Clean Anti-Bacterial Inner Linings

Included Accessories

Ice Box

- **Actual Dimensions**
- W700 x D710 x H1887mm

Technical Specifications

- Energy Consumption per year: 325kWh
- Delivered with 13amps plug • 220-240V/50-60Hz

Also available in Glossy Cream BBM701Creme



BBM701RUBY



Features

Retro Fridge 60cm Width

- Freezer Fridge (Top Mount Freezer)
- Energy Class: A++
- Climate Class: T
- Multi Level NO FROST
- Gross Volume: 315L
- Net Volume of Fridge: 255LNet Volume of Freezer: 56L
- Freezing Powers: 4 Stars
- Super Freeze
- Auto Defrost: Fridge
- Manual Defrost: Freezer
- Crystal Shelves with Chrome
- Anti-Bacterial Inner Linings
- LED Illuminations

Cleaning

• Easy Clean Anti-Bacterial Inner Linings

Included Accessories

• Ice Box

Actual Dimensions

• W600 x D690 x H1880mm

Technical Specifications

- Energy Consumption per year: 274kWh
- Delivered with 13amps plug
- 20-240V/50-60Hz

Also available the following colours:





Vanilla Crème – BTM601Creme Glossy Blue - BTM601Blue Glossy Red – BTM601Ruby

BTM601LIME





Built In Guide And Dimensions

All description and technical diagrams are intended as a guide only. For any technical information, full dimensions and installation details, please refer to the instruction and installation manuals supplied with the appliances.



INSTALLATION GUIDELINES FOR OVENS

SP465104EX / SE470103EX / SE465092EX / SE465091EX / BSE454081EX / BSE454112EX

INSTALLATION OF OVENS IN THE FITTING RECESS

Webber ovens are designed for integration into a kitchen unit. The dimensions of the fitting recess are given for each appliance. to prevent any heat damage.

for the ovens are complied with. The ovens must be fixed into the fitting recess using the screws provided. The fixing holes accessible when the oven door is open.

a column unit, or unit a worktop surface with safety regulations. without special ventilation, unless the oven is fitted above a refrigerator (not The feeder cable (not supplied) must be

recommended). In this case, a wooden shelf, with an opening of at least 150mm at the back behind the unit providing ventilation for the refrigerator, must separate both appliances.

IMPORTANT REMINDERS

ELECTRICAL CONNECTION

Please supply adequate electrical supply to the ovens for optimal performance. There should be strictly no sharing of power supply with other appliances. The The surrounding cabinetry must be able to electrical connection must be carried out have not been used for more than 1 month, withstand an ambient temperature of 80°C according to the socket plate attached to the back of the appliance by an electrician, who must ensure that the appliance has It is essential that the installation instructions been connected in compliance with the assembly instructions and local standards.

When the appliance is not connected to located on the lateral mountings are the ring main through an adaptor plug, an omnipolar disconnecting device (with a contact opening of 3mm minimum) must Any of the ovens can be installed either in be installed on the supply side to comply

long enough to attached to the oven, to be fitted when placed on the floor in front of the unit.

Please provide minimum 15amps power supply for all ovens to prevent electrical tripping.

IMPORTANT NOTICE

Due to humid conditions in Asia, electrical appliances such as ovens may experience condensation on the built-in heating elements. If ovens are not used regularly or we recommend that you preheat the oven at the lowest temperature and progressively increase to desired temperature after every 15 minutes to prevent tripping of electrical

WEBBER[®] 81 80 **WEBBER**

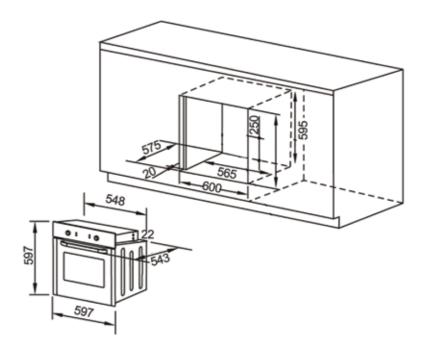
60CM EDEL COLLECTION 60CM EDEL COLLECTION

For Installation Below Countertop

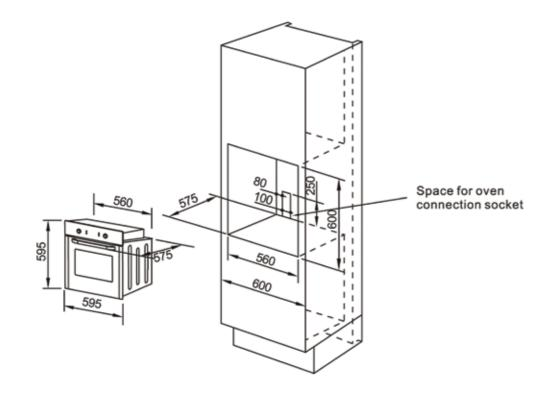
MODELS: SP465104EX / SE470103EX / SE465092EX / SE465091EX Space for oven connection socket

For Installation Below Countertop

MODELS: SE46061GB

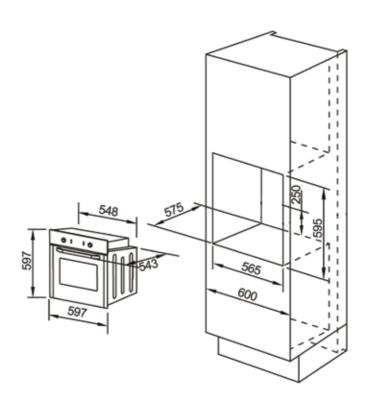


For Installation In Cabinetry



*Dimensions are only given as an indication, see models for accurate measures

For Installation In Cabinetry

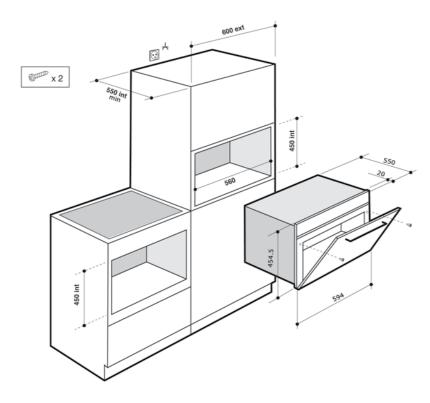


^{*}Dimensions are only given as an indication, see models for accurate measures

COMPACT OVENS: HARMONIE COLLECTION

COMPACT OVENS: HARMONIE COLLECTION

Important Notes For Installation



INSTALLATION GUIDELINES FOR COMPACT AND STEAM OVENS

Models: MA4343X / MC4442X / MS4341X

INSTALLATION

Please provide sufficient space at the back for connection and airflow outlet.

COMPACT OVEN MA4343X / MC4442X

These appliances may be installed beneath a worktop surface or in a column housing (open or closed) which as the required built-in dimensions.

For optimal operations, air ventilation is necessary and therefore important for the following to be observed:

- The oven can be installed in a kitchen column and under an open or closed counter with the given cut-out dimensions.
- The material of the housing unit must be heat resistant
- For added safety, it is important to fix the oven in the column housing with the screws provided.
- Do NOT switch on the compact oven's electrical supply until it is fully installed in the housing unit

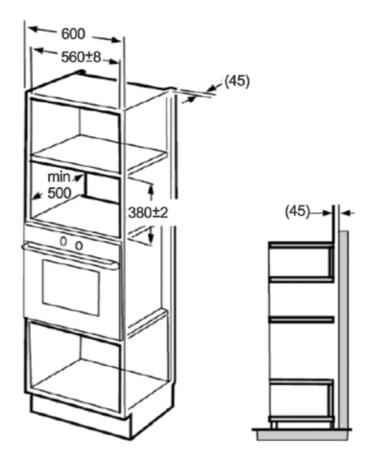
STEAM OVEN MS4341X

This oven has a high performance airflow system which will provide optimal performance as long as the following are observed:

- Oven may be fitted either underneath a work top or in a suitable sized column unit.
- Cut a hole measuring 50mm x 50mm in the back of the wall of the insert space for the electric cable to cross through
- Centre the oven in the unit, and make sure that it is at least 2mm from any other unit besides it.
- For greater safety, it is important to fix the column housing with screws provided
- Do NOT switch on the steam oven's electrical supply until it is fully installed in the housing unit

A. Built-in furniture

Important Notes For Installation



INSTALLATION GUIDELINES FOR MICROWAVE OVEN: MG4281X

INSTALLATION

Please provide sufficient space at the back for connection and airflow outlet.

MICROWAVE OVEN MG4281X

These appliances may be installed beneath a worktop surface or in a

column housing (open or closed) which as the required built-in dimensions. For optimal operations, air ventilation is necessary and therefore important for the following to be observed:

- The oven can be installed in a kitchen column and under an open or closed counter with the given cut-out dimensions.
- The material of the housing unit must be heat resistant
- For added safety, it is important to fix the oven in the column housing with the screws provided.
- Do NOT switch on the microwave oven's electrical supply until it is fully installed in the housing unit

84 WEBBER^{*} 85

^{*}Dimensions are only given as an indication, see models for accurate measures

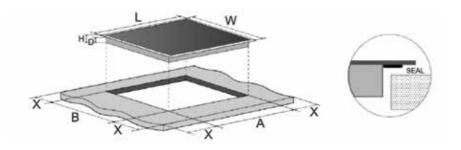
^{*}Dimensions are only given as an indication, see models for accurate measures

Important Notes For Installation

IMPORTANT NOTE:

- Cut out the work surface according to the sizes shown in the drawing.
- For the purpose of installation and use, a minimum of 50mm space shall be preserved around the hole.
- Be sure the thickness of the work surface is at least 30mm. Please select heat-resistant work surface material to avoid larger deformation caused by the heat radiation from the hotplate.
- Under any circumstances, make sure the Induction cooker hob / ceramic cooker hob is well ventilated and the air inlet and outlet are not blocked.
- Note: The safety distance between the hotplate and the cupboard above the hotplate should be at least 760mm.

MODELS: BI4604B BV4604B



L(mm)	W(mm)	H(mm)	D(mm)	A(mm)	B(mm)	X(mm)
590	520	60 - BI4604B	56 - BI4604B	560 + 4	490 + 4	50 mini
		55 - BV4604B	51 - BV4604B	+ 1	+ 1	

IMPORTANT NOTE:

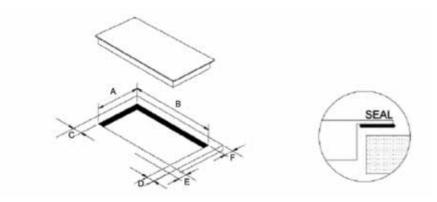
Most hobs malfunctioning issues are related to poor ventilation / wrong installation.

For optimum operation, it is important to provide sufficient air ventilation in cabinetry. The induction hob is fitted with a cooling fan that sucks the air through the rear and discharges it to the font.

It is necessary, during installation, to strictly adhere to the recommendations provided in the user manual.

Minimum distance from hob to back wall is subject to the type of materials for the back splash/ back wall and the size of the cookware, when in doubt, please contact Aftersales Service Department at +62 828-170-88999

MODELS: BI4302B BV4302B



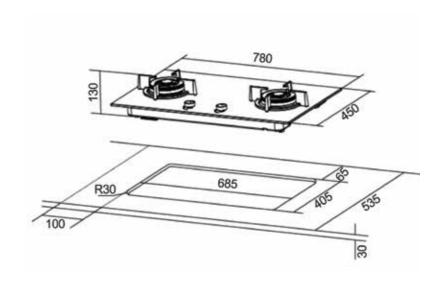
A(mm)	B(mm)	C(mm)	D(mm)	E(mm)	F(mm)
268 + 4	500 + 4	50 mini	50 mini	50 mini	50 mini
- 0	- 0				

Important Notes For Installation

IMPORTANT NOTE:

Minimum distance from hob to back wall is subjected to the type of materials for the back splash/ back wall and the size of the cookware. Leave a bigger distance if large cookware will be used.

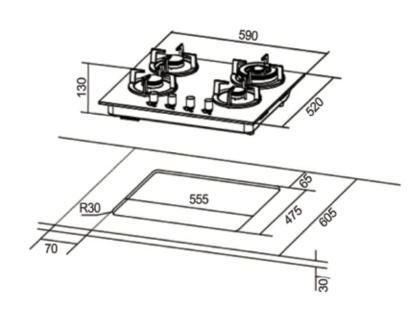
MODELS: BGA4802B BGA4803B



IMPORTANT NOTE:

Minimum distance from hob to back wall is subjected to the type of materials for the back splash/ back wall and the size of the cookware. Leave a bigger distance if large cookware will be used.

MODEL: BGA4604B

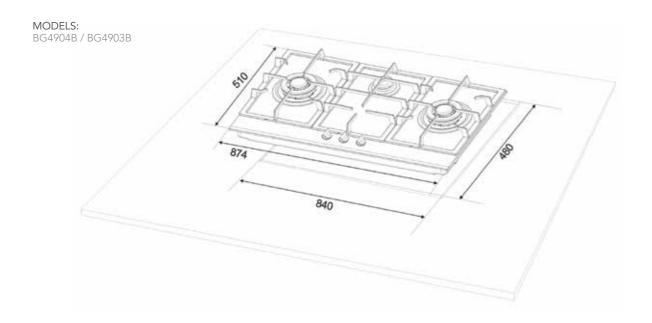


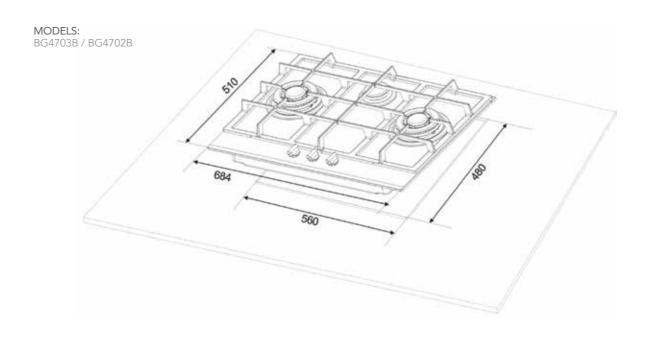
^{*}Dimensions are only given as an indication, see models for accurate measures

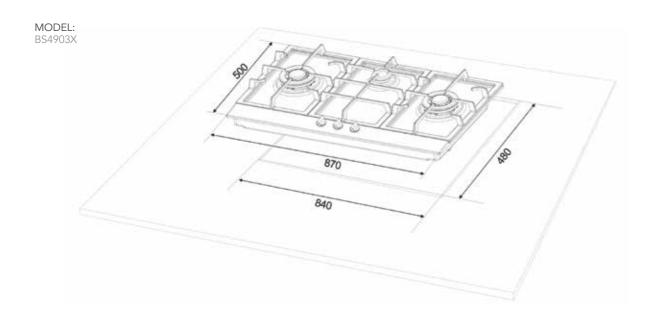
^{*}Dimensions are only given as an indication, see models for accurate measures

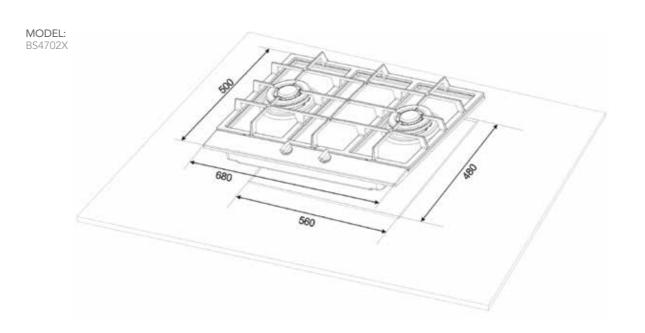
GAS HOBS: THE LEICHT COLLECTION

GAS HOBS: THE LEICHT COLLECTION







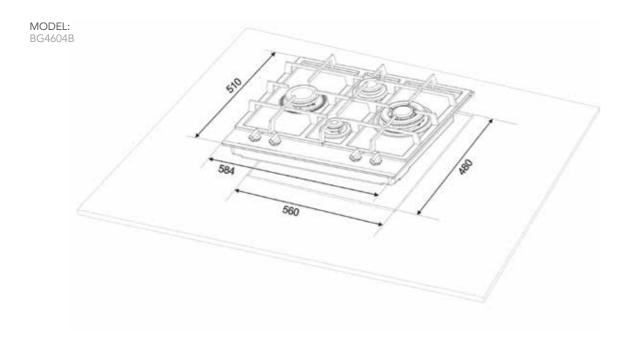


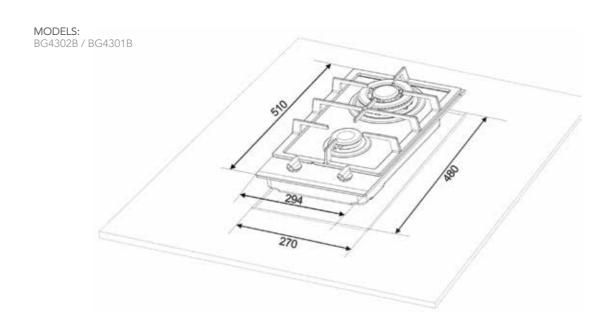
^{*}Dimensions are only given as an indication, see models for accurate measures

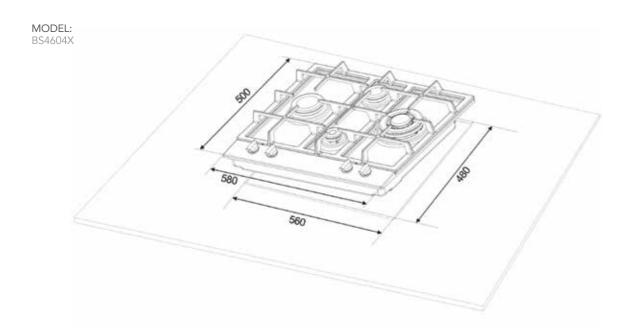
^{*}Dimensions are only given as an indication, see models for accurate measures

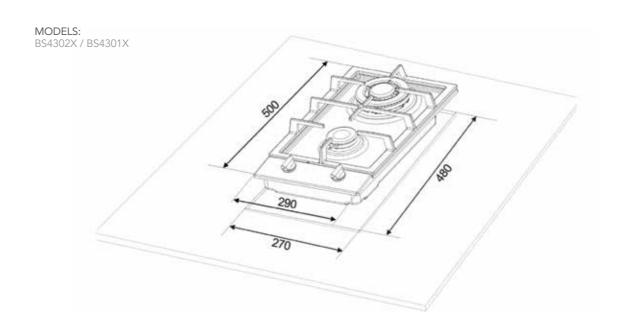
GAS HOBS: THE LEICHT COLLECTION

GAS HOBS: THE LEICHT COLLECTION







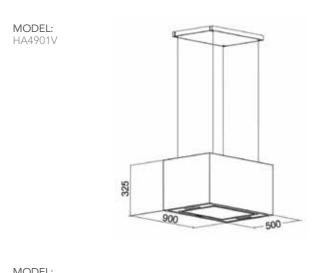


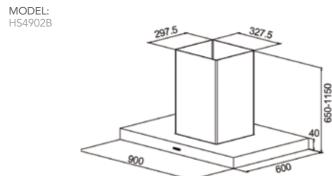
90 WEBBER^{*}

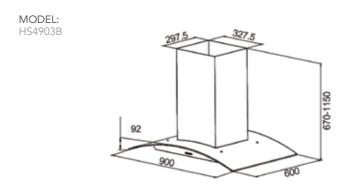
^{*}Dimensions are only given as an indication, see models for accurate measures

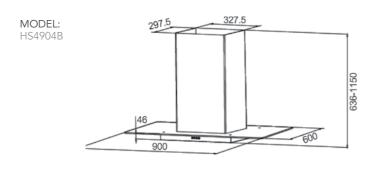
^{*}Dimensions are only given as an indication, see models for accurate measures

ISLAND HOODS WALL MOUNTED HOODS

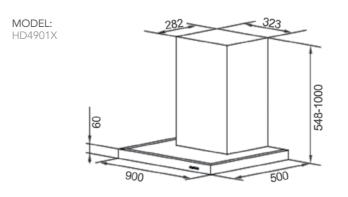


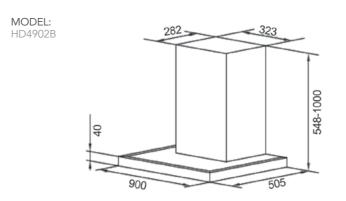


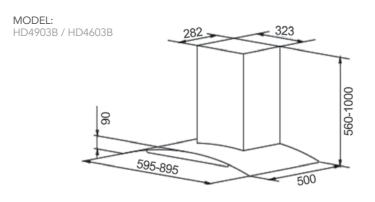


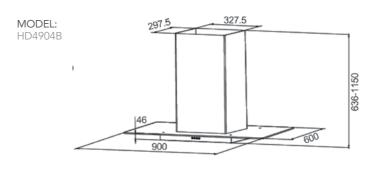


^{*}Dimensions are only given as an indication, see models for accurate measures







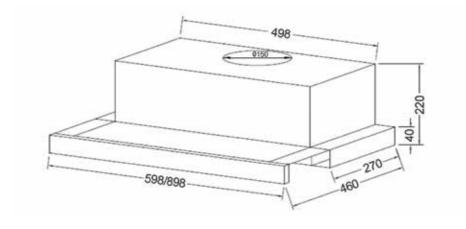


^{*}Dimensions are only given as an indication, see models for accurate measures

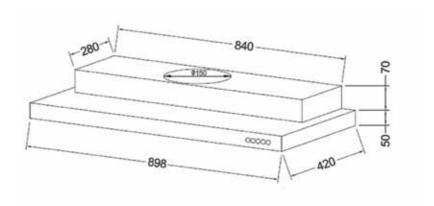
TELESCOPIC / SLIM LINE / CLASSIC HOODS

TELESCOPIC / SLIM LINE / CLASSIC HOODS

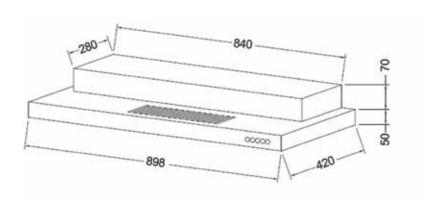
MODELS: HT4901B / HT4601B



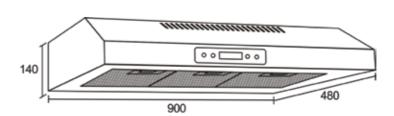
MODEL: HC4902X



MODEL: HC4901X

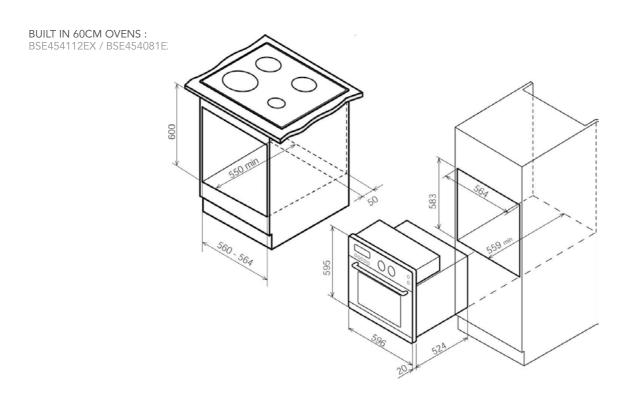


MODEL: HC4903X



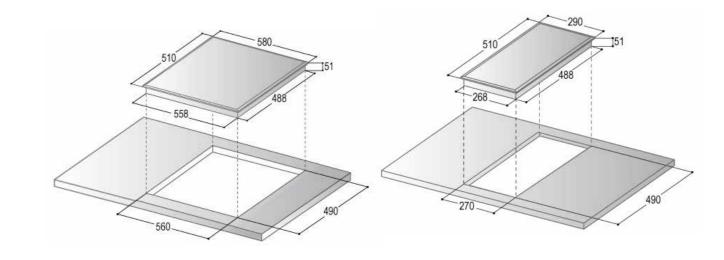
^{*}Dimensions are only given as an indication, see models for accurate measures

^{*}Dimensions are only given as an indication, see models for accurate measures

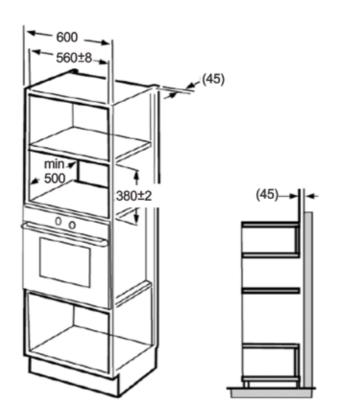


BUILT IN INDUCTION HOBS WBI604B

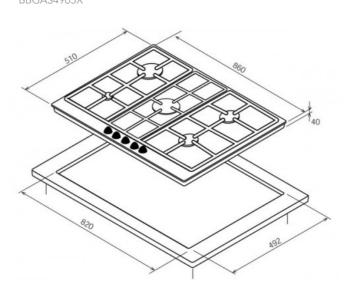
BUILT IN INDUCTION HOBS WBI301B



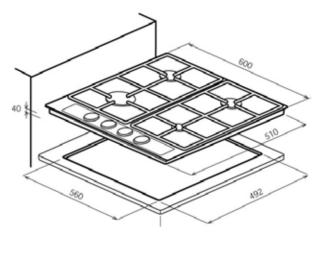
BUILT IN MICROWAVES OVENS WITH GRILL: BMG4251X



BUILT IN GAS HOBS BBGAS4905X



BUILT IN GAS HOBS BBGAS4604X



WEBBER® GALLERY



Find us on:



Webber Asia



Webber Asia



Webber Asia



webberasia.com

German Quality & Design

Webber appliances are conceptualised with German Quality and Design in mind. Our appliances are equipped with state of the art technologies as well as user-friendly features to enhance the user's experiences.

At Webber, we believe that offering you total peace of mind and satisfaction goes beyond offering you a good product. We believe that your experience and relationship with us should begin as soon as you hear about us. We have set up the Webber Gallery for you to experience the full range of Webber appliances; understand the various features and functions and clarify any questions you may have with our Gallery team before you invest in a Webber. After the delivery and installation of your Webber appliances, our Product Specialist will also visit your home to conduct a full product demonstration on the usage and maintenance of our Webber appliances; ensuring that you can fully reap the benefits and features and extend the lifespan of your Webber appliances. Our friendly Customer Care Centre team will also be glad to assist you on any installation or usage issues should the need arise.

Begin your experience with Webber now by visiting us at:

Opening Hours:

Monday & Saturday: 9.00 – 5.00pm Tuesday – Friday: 9.00 – 6.00pm Sunday & Public Holidays*: 10.00 - 5.00pm *Closed on selected public holidays

Webber Gallery

Jakarta Design Centre Jl. Gatot Subroto Kav 53 7th Floor Jakarta 10260

Phone : +62 021 572 0543

+62 021 5367 7702 : +62 021 572 0392

WEBBER[®]

WEBBER'S CUSTOMER SERVICE SUPPORT

All Webber appliances are covered under warranty against manufacturer's defects for a minimum of 24 months, from date of purchase.



5 years warranty: Stainless steel hobs surfaces

Ignition generator on all gas

hobs

3 years warranty: Glass hobs surfaces

Gas & Electric ovens glass doors

Hoods motors

Microwaves ovens' magnetrons

2 years warranty: Motor turnspit

Gas valves

Oven doors gaskets

Fuse Burners

Electric & Gas ovens heating

elements

Value Added Services:

Nationwide coverage support for Technical Support and Servicing

Free Installation Services (Does not include modifications to cabinetries & worktop

surfaces)

Accessories and Product

Support:

Complete range in stocks for

fast availability

For any service related enquires or purchases of spare parts and accessories, please contact us at:

Webber Customer Care Center:

Jalan Bendungan Hilir Gg 5 No.8 Rukan 2 Jakarta Pusat 10210

Phone: +62 828-170-88999

Fax: +62 44539692 / +62 828-170-55666



www.webberasia.com



Webber International GmbH

Germany Schaumburger Street 1 D-31675 Bückerburg / Hannover Telephone: + 49 5722 906698

Webber Asia Marketing Pte Ltd

57 Mohamed Sultan Road #03-05 Sultan-Link Singapore 238997 Tel: +65 6933 9536